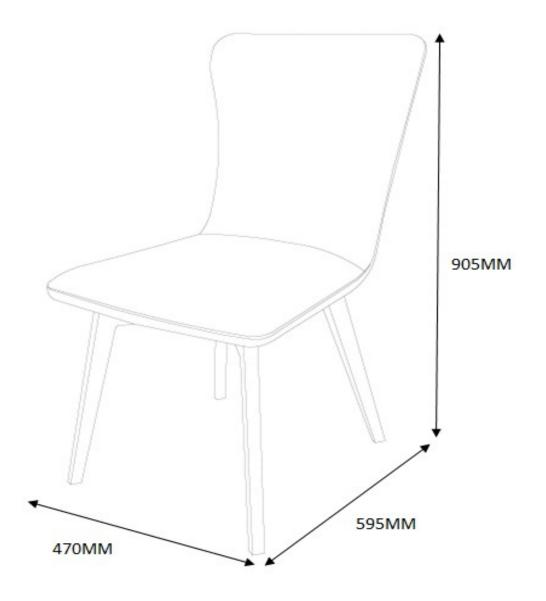


### **ASSEMBLY INSTRUCTION**

## **ALLCOT DINING CHAIR**

**ITEM CODE - 67803** 

Imported by Amart Furniture Pty Ltd, Qld, Brisbane Australia. For any assistance with assembly or for missing parts please phone Amart Furniture, Customer Service Free call 1800 351 084



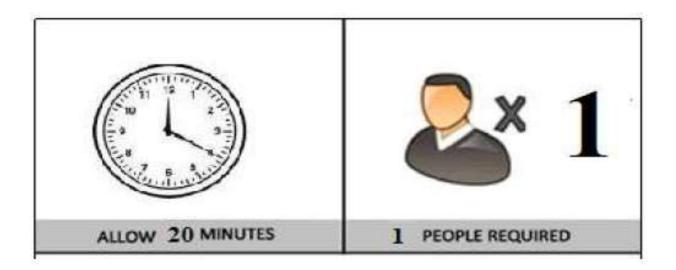
Imported by Amart Furniture Pty Ltd, Qld, Brisbane Australia. For any assistance with assembly or for missing parts please phone Amart Furniture, Customer Service Free call 1800 351 084

PAGE 1 OF 4 67803

## PRE-ASSEMBLY PREPARATION

### **BEFORE YOU START...**

- 1. CHOOSE A CLEAN, LEVEL, SPACIOUS ASSEMBLY AREA. AVOID HARD SURFACES THAT MAY DAMAGE THE PRODUCT.
- 2. TAKE CARE WHEN LIFTING. PRODUCT SHOULD BE ASSEMBLED AS NEAR AS POSSIBLE TO THE POINT OF USE.
- 3. CHECK AND ENSURE THAT YOU HAVE ALL THE REQUIRED CONTENTS FOR COMPLETE ASSEMBLY.
- 4. ALWAYS READ THE ASSEMBLY INSTRUCTIONS CAREFULLY BEFORE BEGINNING ASSEMBLY.
- 5. THE PACKAGING AND CONTENTS CAN BE CHOCKING HAZARDS, THEREFORE KEEP OUT OF REACH OF SMALL CHILDREN AT ALL TIMES.
- 6. DO NOT OVER TIGHTEN THE SCREWS AND BOLTS AS THIS MAY DAMAGE THE THREADS.

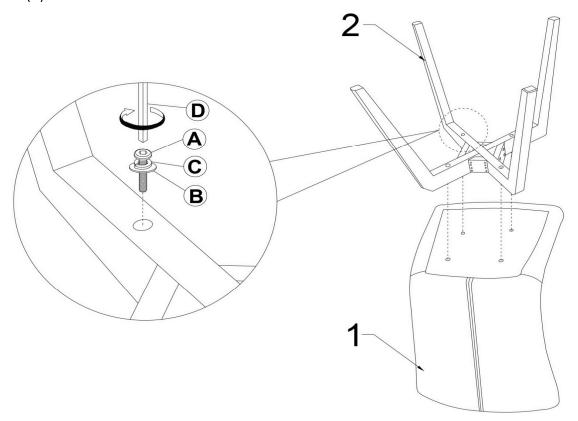


PARTS LIST				
NO.	DESCRIPTION	QTY		
1	SEAT	1 PC		
2	LEG	1 PC		

HARDWARE LIST				
NO.	DESCRIPTION		QTY	
Α	JCBC M6 X 60MM	O THINDING	4 PCS	
В	FLAT WASHER		4 PCS	
С	SPRING WASHER		4 PCS	
D	ALLEN KEY		1 PC	

PAGE 2 OF 4 67803

ATTACH SEAT (1) TO LEGS (2) WITH BOLT (A), FLAT WASHER (B) AND SPRING WASHER (C), TIGHTEN WITH ALLEN KEY (D)



**IMPORTANT NOTE** - BEFORE FINALLY TIGHTENING THE BOLTS, PLACE THE ASSEMBLED CHAIR UPRIGHT ON A LEVEL SURFACE AND SIT CAREFULLY ON THE CHAIR TO ENSURE THE CHAIR LEGS ARE ALIGNED AND LEVEL. THEN TIGHTEN ALL BOLTS AND YOUR CHAIRS IS READY FOR USE.



**ASSEMBLY COMPLETED** 

PAGE 3 OF 4 67803

# **CARE AND MAINTENANCE**

- PROTECT FROM DIRECT SUNLIGHT
- •REGULARLY DUST WITH A CLEAN DRY DUSTER. WIPE

  OCCASIONALLY WITH CLEAN DAMP CLOTH
- •DO NOT REMOVE CUSHION COVERS FOR SEPARATE CLEANING
- DO NOT DRY CLEAN
- DO NOT USE SHAMPOO
- DO NOT USE DISHWASHING OR LAUNDRY DETERGENTS
- DRY IN SHADE AWAY FROM DIRECT HEAT
- DO NOT WET FILLING
- WIPE WITH A CLEAN DRY CLOTH
- DO NOT RUB
- **•DO NOT SPOT CLEAN WITH ANY SOLVENT**
- •DO NOT USE CHAIR/STOOL AS A LADDER
- •DO NOT CLIMB ON THE CHAIR/STOOL
- DO NOT STAND ON THE FOOT-REST OF THE CHAIR,
   AS THIS COULD LEAD TO THE STOOL BECOMING
   UNBALANCED AND OVERTURNING

PAGE 4 OF 4 67803